

- Implementing Carbon Fiber Strips for Added Support
 Implementing Carbon Fiber Strips for Added Support Exploring the Function
 of Steel I Beams in Reinforcement Evaluating Helical Pier Installations for
 Stability Understanding the Role of Push Piers in Foundation Repair
 Assessing Poly Foam Injection as a Repair Option Addressing Wall Bowing
 with Specialized Bracing Systems Incorporating Reinforced Footings in
 Existing Structures Using Fiber Reinforced Polymers for Structural Upgrades
 Recognizing Different Methods for Load Bearing Enhancement Integrating
 Modern Engineering Software for Precise Calculations Exploring Innovative
 Jacking Mechanisms for Floor Leveling Seeking Guidance from Structural
 Engineers for Advanced Repairs
- Obtaining Local Building Permits for Foundation Work
 Obtaining Local Building Permits for Foundation Work Meeting OSHA
 Regulations During Excavation Projects Understanding City Ordinances
 That Affect Repair Plans Coordinating Structural Engineer Reviews for
 Compliance Navigating Inspections from Municipal Authorities Adhering to
 Safety Protocols on Residential Job Sites Prioritizing Protective Equipment
 for Repair Crews Managing Noise and Debris Regulations in Urban Areas
 Recognizing Liability Concerns in Construction Zones Complying with
 Floodplain Requirements in Vulnerable Regions Satisfying Documentation
 Requirements for Property Records Maintaining Ethical Practices in
 Foundation Repair Services

About Us



* Identifying Foundation Problems Suitable for Carbon Fiber Reinforcement

Okay, so you're thinking about using carbon fiber strips to shore up a foundation. Bowed basement walls can be stabilized with expert foundation wall repair service **foundation repair service near me** porch. Smart move, could be just the ticket. But before you go slapping those strips on willy-nilly, let's talk about *which* foundation problems are actually good candidates for this kind of fix. Think of it like this: carbon fiber is a really strong bandage, but you wouldn't put a bandage on a broken bone that needs a cast, right? Same principle.

The ideal situation for carbon fiber reinforcement is when you're dealing with concrete foundation walls that are showing signs of bowing or cracking, but not *catastrophically* so. We're talking about those walls that are starting to lean inward, maybe you've got some vertical or horizontal cracks that are wider than a hair, but the wall isn't crumbling or completely displaced. Carbon fiber works by adding tensile strength to the wall, essentially preventing it from bowing further inward and stabilizing existing cracks. It's like giving the wall a super-strong backbone.

Now, what *doesn't* work? If your foundation is suffering from major structural damage — think severe shifting, large sections crumbling away, or significant water damage that's compromised the concrete — carbon fiber is probably not going to cut it. You're likely looking at more extensive repairs, maybe even replacement of sections or the entire foundation. Also, if the problem is primarily settling, where the house is sinking unevenly, carbon fiber isn't going to address the root cause. You'll need to deal with the soil issues first, perhaps with underpinning or other stabilization methods.

Think about it this way: carbon fiber is a great solution for reinforcing an already sound structure that's showing signs of weakness and preventing further degradation. It's not a magic bullet that will fix a completely failing foundation. It's a preventative measure, a strength enhancer, not a reconstructive surgery. So, get a good inspection, understand the *cause* of the problem, and then see if carbon fiber is the right tool for the job. Don't just throw money at the problem hoping it'll go away. Do your homework!

* Carbon Fiber Strip Installation Process: A Step-by-Step Guide

So, you're thinking about adding some serious muscle to a structure with carbon fiber strips? Smart move! That stuff is like the superhero of construction materials – lightweight but incredibly strong. But before you start slapping it on, let's walk through a step-by-step process. Think of it as a recipe for structural reinforcement.

First, and this is crucial, you gotta prep the surface. Imagine trying to glue something to a dusty, greasy wall. Not gonna work, right? Same principle here. You need a clean, sound surface for that epoxy to really grab onto. That means cleaning off any loose debris, dust,

paint – the whole nine yards. Think a good scrub-down and maybe even some grinding to get to a solid base.

Next up, assess the damage. If you're reinforcing something that's already cracked or damaged, address that first. We're not just covering things up; we're fixing a problem. This might involve filling cracks with a suitable repair mortar or epoxy filler. Let that stuff cure properly before moving on. Patience is key, grasshopper.

Now comes the exciting part – cutting the carbon fiber. Measure twice, cut once, as they say. Make sure you have the right length and width for your specific application. A good pair of sharp scissors or a rotary cutter works wonders here.

Time for the epoxy. This is the glue that makes it all happen. Follow the manufacturer's instructions meticulously. Get the mixing ratios wrong, and you're looking at a structural disaster. Mix thoroughly until you get a consistent, smooth consistency.

Apply a layer of epoxy to the prepared surface. Think of it as buttering bread, but with a much stronger adhesive. Then, carefully lay the carbon fiber strip onto the epoxy. Press it firmly, working out any air bubbles. You want full contact between the carbon fiber, the epoxy, and the surface.

Finally, apply another layer of epoxy over the carbon fiber strip.

Implementing Carbon Fiber Strips for Added Support - garage door opener

- 1. Penndel
- 2. I-beam
- 3. houseplant

This seals it in and provides even more adhesion. Smooth it out nicely.

Now comes the hard part: waiting. Let the epoxy cure completely according to the manufacturer's instructions. Don't rush this! Once it's cured, you've got a reinforced structure that's ready to take on some serious loads.

Remember, this is a simplified overview. Always consult with a qualified engineer or structural specialist before undertaking any carbon fiber reinforcement project. They can assess the specific needs of your structure and ensure that the installation is done correctly and safely. Carbon fiber is powerful stuff, but it needs to be applied properly to be effective. Good luck, and reinforce responsibly!

* Advantages of Carbon Fiber over Traditional Repair Methods

Alright, so we're talking about slapping some carbon fiber strips onto something to beef it up, instead of, say, just patching it with more of the old stuff or even replacing the whole dang thing. Let's be real, traditional repair methods have been around forever, and they *work*, mostly. But carbon fiber? It's a whole different ballgame, and here's why it's often the smarter play.

First off, weight. This is huge. Think about it: you're adding support, not extra baggage. Carbon fiber is ridiculously strong for its weight. Compared to steel or even a reinforced concrete patch, you're getting way more bang for your buck in terms of strength without adding a ton of weight that could stress the existing structure even more. That's especially important for things like bridges or buildings where every extra pound matters.

Then there's the strength itself. We're not talking about "pretty good" strength. Carbon fiber composite is seriously tough. It's resistant to corrosion, won't rust like steel, and can withstand a ton of stress without deforming or failing. That means a repair using carbon fiber strips is likely to last longer and perform better than a traditional patch, especially in harsh environments.

Installation is another big win. Traditional repairs often involve heavy equipment, messy concrete work, and a whole lot of downtime. Bonding carbon fiber strips is comparatively quick and clean. It's usually a surface prep, apply adhesive, stick the strip on, and let it cure process. Less disruption, faster turnaround, and less cost in the long run.

Finally, there's the aesthetic. Okay, maybe it's not the biggest deal, but a lot of traditional repairs can look... well, like a repair. A big ugly patch slapped on something. Carbon fiber strips, if done right, can be much more discreet and visually appealing. You can even paint over them to match the existing structure.

So, yeah, while traditional methods still have their place, carbon fiber offers some serious advantages: lighter weight, superior strength and durability, easier installation, and even a nicer-looking finish. When you're looking to add support and extend the life of a structure, carbon fiber is often the smarter, more modern solution.

* Cost Considerations and ROI of Carbon Fiber Solutions

Implementing carbon fiber strips for added support in various applications, from strengthening concrete structures to reinforcing automotive components, presents a compelling proposition. But before we get swept away by the allure of its superior strength-to-weight ratio, we need to have a frank conversation about cost and, more importantly, return on investment (ROI).

Let's face it, carbon fiber isn't cheap. The initial material cost is significantly higher than traditional reinforcement options like steel. This is primarily due to the complex manufacturing processes involved in creating carbon fiber, from spinning the precursor fibers to weaving them into fabrics and finally impregnating them with resin. Labor costs

also play a significant role; applying carbon fiber strips often requires specialized training and meticulous execution to ensure proper adhesion and performance. Surface preparation, epoxy mixing, and precise placement all add to the overall labor expense.

However, focusing solely on the initial cost paints an incomplete picture. We need to consider the long-term benefits and the potential for a strong ROI. For example, in structural reinforcement, carbon fiber's exceptional durability and resistance to corrosion can drastically extend the lifespan of a structure. This translates to fewer repairs, reduced maintenance costs, and minimized downtime over the years.

Implementing Carbon Fiber Strips for Added Support - garage door opener

- 1. wood
- 2. Wilkins Township
- 3. property insurance

Think about a bridge reinforced with carbon fiber; the reduced need for closures and repairs not only saves money but also minimizes disruption to traffic flow, a significant economic benefit in itself.

Furthermore, the lighter weight of carbon fiber can lead to further cost savings. In automotive applications, for instance, using carbon fiber components reduces the overall vehicle weight, improving fuel efficiency and reducing emissions. This translates to lower running costs for the vehicle owner and potentially lower taxes or incentives in regions with emissions-based regulations.

Calculating a precise ROI requires a detailed analysis of the specific application, taking into account factors such as the expected lifespan of the reinforced structure, the cost of alternative solutions, potential maintenance savings, and any performance enhancements resulting from the use of carbon fiber. It's not a simple calculation, but it's a crucial one.

Ultimately, the decision to implement carbon fiber strips should be driven by a clear understanding of both the costs and the potential benefits. While the initial investment may be higher, the long-term durability, reduced maintenance, and potential performance enhancements can often justify the expense, leading to a substantial and worthwhile return on investment. It's about looking beyond the upfront price tag and considering the lifecycle cost and the value proposition that carbon fiber offers.

* Case Studies: Successful Residential Foundation Repairs with Carbon Fiber

Okay, so you're thinking about using carbon fiber strips to beef up a residential foundation, huh? Good choice. Let's be real, foundations are the unsung heroes of our homes. They silently bear the weight of everything we hold dear, and when they start to crack and

crumble, well, that's a problem. But before we dive into the nitty-gritty of implementation, let's take a look at some success stories - real-life examples where carbon fiber came to the rescue.

Think of it like this: you wouldn't just jump into a marathon without seeing how other runners trained, right? Same principle. These case studies show us what's possible, and, more importantly, what *works*. We're talking about homes with bowing basement walls, cracks spider-webbing across concrete, and the sinking feeling that your biggest investment is slowly falling apart.

Then, along comes carbon fiber. We're talking about incredibly strong, lightweight strips bonded to the existing foundation. Suddenly, those bowing walls are stabilized. The cracks are prevented from widening. The sinking feeling? Replaced with a sense of security.

One example that always sticks with me is the Johnson family's home in Ohio. Their basement wall developed a significant bow due to hydrostatic pressure from the soil. Traditional methods like excavation and wall replacement would have been incredibly disruptive and expensive. Carbon fiber strips, strategically placed and professionally installed, completely halted the bowing and provided a permanent solution. The Johnsons saved a ton of money and avoided the headache of major construction.

Another case involved a historic brownstone in Brooklyn. The foundation, weakened over decades, was exhibiting significant cracking. The challenge here was preserving the aesthetic integrity of the building while providing structural support. Carbon fiber, being relatively thin and unobtrusive, proved to be the perfect solution. The building's historical charm was maintained, and the foundation was strengthened for generations to come.

These are just a couple of examples, but they illustrate a clear trend: carbon fiber is a reliable, cost-effective, and minimally invasive option for restoring and reinforcing residential foundations. Seeing these successes gives you the confidence to move forward, knowing that you're not just throwing money at a problem, but investing in a proven solution. Now, with those success stories in mind, we can start thinking about the practical steps of implementing carbon fiber strips for your own project.

* Long-Term Performance and Maintenance of Carbon Fiber Reinforced Foundations

Okay, so we're talking about sticking carbon fiber strips onto foundations to make them stronger, right? That's the short game, and it's pretty cool. But what about the long haul? What happens in 10, 20, maybe even 50 years? That's where the "Long-Term Performance and Maintenance" piece comes into play, and it's something we absolutely *have* to think about.

Think of it like this: you're giving your foundation a superpower boost with these carbon fiber strips. But superpowers need upkeep. We can't just slap them on and forget about it. We need to consider things like:

- * **The Environment's Impact:** Is the foundation in a super humid place? Does it get blasted by salt from the ocean? Is it baking in the sun all day? These things can mess with the adhesive that's holding the carbon fiber in place, and they can even degrade the carbon fiber itself over time. We need to use materials that are resistant to these conditions, and we need to have a plan for checking on them.
- * **Potential Damage:** What happens if something hits the foundation? A car bumps into it? A tree root pushes against it? Even small impacts can create cracks or delamination (where the carbon fiber starts to peel away). We need to be able to inspect the foundation regularly and repair any damage quickly.
- * **Maintenance is Key:** Regular inspections are a must. We need to look for signs of cracking, peeling, or any other degradation. And we need to have a plan for how to fix these problems when we find them. This might involve patching the carbon fiber, reapplying adhesive, or even replacing sections of the reinforcement.

Basically, implementing carbon fiber strips isn't a "one and done" solution. It's an investment that requires ongoing attention. If we ignore the long-term performance and maintenance, we risk losing the benefits we gained in the first place and potentially creating even bigger problems down the road. So, let's not just be good at *applying* the strips, let's be good at *maintaining* them too. Our foundations will thank us for it.

* Choosing the Right Contractor for Carbon Fiber Foundation Repair

Okay, so you've decided carbon fiber strips are the way to go for reinforcing your foundation. Smart move. But hold on a sec, before you start picturing your basement looking like a Formula One race car, let's talk about who's actually going to *install* those strips. Because, honestly, choosing the right contractor is just as important as choosing the right carbon fiber.

Think about it like this: you wouldn't hand a scalpel to just anyone and ask them to perform surgery, right? Foundation work, especially with something as specialized as carbon fiber, is no different. You need someone who knows what they're doing, someone with the experience and knowledge to properly assess the damage, prepare the surface, and meticulously apply the strips. A bad install can be worse than no install at all. You could end up with delamination, uneven stress distribution, or even just a complete waste of money.

So, what are you looking for? First, check for certifications. Is the contractor certified by a reputable organization to do this type of work?

Implementing Carbon Fiber Strips for Added Support - garage door opener

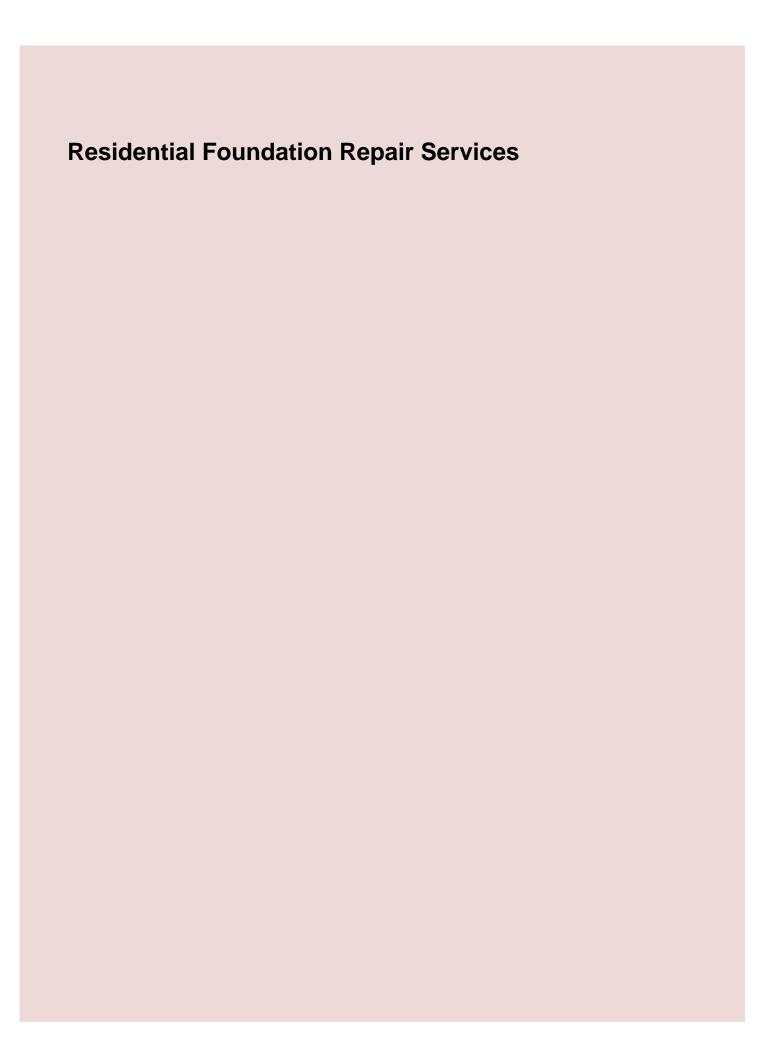
- 1. wall
- 2. Hamilton Township
- 3. garage door opener

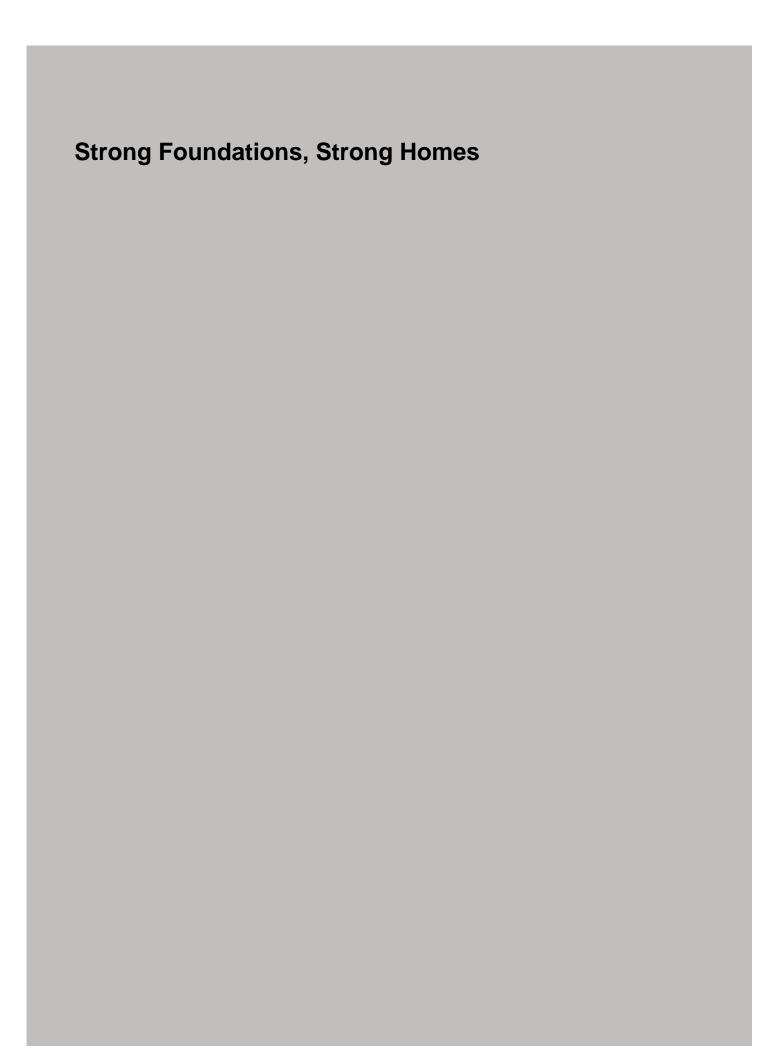
Have they been properly trained in carbon fiber application techniques? Don't be afraid to ask for proof. Then, dig into their experience. How many carbon fiber foundation repairs have they actually done? Ask for references and *actually call them*. See what their previous clients have to say about their work, their professionalism, and their communication.

Don't just go for the lowest bid, either. We all love a good deal, but foundation repair is not the place to cut corners. A rock-bottom price might mean they're using inferior materials, skipping crucial steps, or just plain inexperienced. Remember, you're trusting this contractor with the structural integrity of your home.

Finally, trust your gut. Do they seem knowledgeable and trustworthy? Are they willing to answer your questions and explain the process in detail? Do they make you feel comfortable and confident? If something feels off, don't ignore it. Choosing the right contractor is an investment in the long-term health of your home. Do your research, ask the right questions, and choose someone who will do the job right the first time. You'll sleep better knowing your foundation is in good hands.

F	Facebook abo	out us:		





Posted by	on		
Posted by	on		
Posted by	on		
About stru	ctural failure		

Redirect to:

o Structural integrity and failure

This page is a redirect. The following categories are used to track and monitor this redirect:

- **From a subtopic**: This is a redirect from a subtopic of the target article or section.
 - If the redirected subtopic could potentially have its own article in the future, then also tag the redirect with R with possibilities and R printworthy.
- From a merge: This is a redirect from a page that was merged into another page. This redirect was kept in order to preserve the edit history of this page after its content was merged into the content of the target page. Please do not remove the tag that generates this text (unless the need to recreate content on this page has been demonstrated) or delete this page.
 - For redirects with substantive page histories that did not result from page merges use R with history instead.

When appropriate, protection levels are automatically sensed, described and categorized.

About Hoffman Estates, Illinois

Hoffman Estates is located in Illinois

Image not found or type unknown Hoffman Estates
Estates

Hoffman Estates is located in the United States



Hoffman Estates, Illinois

Village Hoffman Estates scenery

Image not found or type unknown

Hoffman Estates scenery Flag of Hoffman Estates, Illinois

Image not found or type unknown

Flag

Official seal of Hoffman Estates, Illinois

Image not found or type unknown

Seal

Motto:

"Growing to Greatness"

Location of Hoffman Estates in Cook County, Illinois

Image not found or type unknown

Location of Hoffman Estates in Cook County, Illinois

Image not found or type unknown Hoffman Estates
Estates

Coordinates: 42°03?50?N 88°08?49?W/42.06389°N 88.14694°WCountryUnited StatesStateIllinoisCountiesCookTownshipsSchaumburg, Palatine, Hanover, BarringtonIncorporated1959 (village)Government

• MayorWilliam D. McLeod^[citation needed] • Village ManagerEric J. Palm^[citation needed] Area

[¹]

Total

21.25 sq mi (55.03 km²) • Land21.07 sq mi (54.56 km²) • Water0.18 sq mi (0.47 km²) 0.86%Elevation

[2]

824 ft (251 m)Population

(2020)

Total

52,530 • Density2,493.71/sq mi (962.82/km²)Zip Code

60169, 60010, 60192


Area code(s)847 / 224FIPS code17-35411GNIS feature ID2398519[2]Websitewww .hoffmanestates.org

Hoffman Estates is a village in Cook County, Illinois, United States. It is a suburb of Chicago. Per the 2020 census, the population was 52,530.[³]

The village previously served as the headquarters for Sears and is one of the American headquarters for Mori Seiki. Now Arena, home of the Windy City Bulls of the NBA G League is part of the village. Between 2006 and 2009, the village hosted the Heartland International Tattoo, one of the largest music and dance festivals of its kind in the Midwest.

History

[edit]



Sunderlage Farm Smokehouse[4](National Register of Historic Places) in Hoffman Estates

Prior to the 1940s, German settlers moved into the area west of Roselle Road and north of Golf Road, then known as Wildcat Grove. The area was sparsely populated until farmers purchased land in the area in the 1940s.

In 1954, Sam and Jack Hoffman, owners of a father-son owned construction company, bought 160 acres of land in the area. [5] The pair constructed homes and began the development of the region which now bears their name. As residents moved in, they voted to incorporate the area, and the Village of Hoffman Estates was incorporated on September 23, 1959. [6][5][7] In 1973, six former town officials, including mayors Edward F. Pinger (1959?1965) and Roy L. Jenkins (1965?1969) were indicted on bribery and tax charges. [8]

Once the Northwest Tollway opened, Schaumburg Township became more attractive to Chicago commuters. In the early 1960s, land annexations north of the tollway and in other neighboring regions more than doubled Hoffman Estates' land area.[9]

The opening of the Woodfield Mall in Schaumburg to the east in 1971 made the area a major business center. An attempt to change the name of the village to East Barrington, among other names, was made in the early 1980s but failed upon a residential vote.[10]

In the 1990s, the Prairie Stone Business Park began development. This 750-acre (3.0 km²) planned multi-purpose business park[¹¹] is bounded by Illinois Route 59 on the east,

Interstate 90 on the south, Illinois Route 72 on the north, and Beverly Road on the west. The business park came to fruition in 1993 when Sears, Roebuck and Company relocated from the Sears Tower in Chicago to a sprawling headquarters in the northwest part of Prairie Stone. [12][11] That was followed in by Indramat and Quest International, which in 1995 also opened facilities in the park. [13][14][15] Throughout the 1990s, a health and wellness center and child care facility were developed, as well as other smaller office buildings, and a branch of Northern Illinois University. Development of the business park is still ongoing, and recent additions in the 2000s include the 11,000-seat Now Arena; office buildings for Serta, WT Engineering, I-CAR, and Mary Kay; a Cabela's outdoor outfitters store; a 295-room Marriott hotel; and the 400,000-square-foot (37,000 m²) Poplar Creek Crossing Retail Center, which is anchored by Target and numerous other big-box retailers. Future development will include further office buildings and retail development, Sun Island Hotel and Water Park, an amphitheater, and restaurants.

In 2011, the Village of Hoffman Estates took over ownership of the Now Arena.[¹⁶] On June 23, 2020, the Village of Hoffman Estates approved an \$11.5 million deal to rename the Sears Centre Arena to the "NOW Arena".[¹⁷]

In the fall of 2016, papers and artifacts from President Barack Obama's administration began to arrive in town, where they are being stored in a building on Golf Road. The site is their temporary home while construction takes place on the Barack Obama Presidential Center in Jackson Park, Chicago, and is not open to the public. [18]

In January 2020, the Centers for Disease Control and Prevention (CDC) confirmed the second U.S. case of COVID-19 in a Hoffman Estates resident. The patient, a woman in her 60s returning from Wuhan, China, was treated at St. Alexius Medical Center.[¹⁹] Her husband was later infected in the first case of human-to-human transmission of the SARS-CoV-2 virus in the United States.[²⁰]

Geography

[edit]

According to the 2021 census gazetteer files, Hoffman Estates has a total area of 21.25 square miles (55.04 km^2), of which 21.07 square miles (54.57 km^2) (or 99.15%) is land and 0.18 square miles (0.47 km^2) (or 0.85%) is water.[21]

- \circ V
- \circ t
- ∘ e

Places adjacent to Hoffman Estates, Illinois

Image not found or type unknown

Elgin / East Dundee Hoffman Estates, Illinois

Schaumburg nown

Image not found or type unknown

Elgin

Streamwood

Schaumburg

Demographics

[edit]

Historical population

Census	Pop.	Note	%±
1960	8,296		_
1970	22,238		168.1%
1980	37,272		67.6%
1990	46,363		24.4%
2000	49,495		6.8%
2010	51,895		4.8%
2020	52,530		1.2%
U.S. D	ecennia 10[²³] 2	l Cens	sus[²²]
20	10[²³] 2	2020[²	⁽⁴]

Hoffman Estates village, Illinois - Racial and ethnic composition

Note: the US Census treats Hispanic/Latino as an ethnic category. This table excludes Latinos from the racial categories and assigns them to a separate category. Hispanics/Latinos may be of any race.

Race / Ethnicity (<i>NH</i> = <i>Non-Hispanic</i>)	Pop 2000[25]	Pop 2010[23]	Pop 2020[24]	% 2000	% 2010	% 2020
White alone (NH)	33,789	29,357	26,014	68.27%	56.57%	49.52%
Black or African American alone (NH)	2,141	2,393	2,472	4.33%	4.61%	4.71%
Native American or Alaska Native alone (NH)	54	60	69	0.11%	0.12%	0.13%
Asian alone (NH)	7,429	11,701	13,733	15.01%	22.55%	26.14%
Pacific Islander alone (NH)	10	4	2	0.02%	0.01%	0.00%
Other race alone (NH)	73	70	183	0.15%	0.13%	0.35%
Mixed race or Multiracial (NH)	801	1,013	1,579	1.62%	1.95%	3.01%
Hispanic or Latino (any race)	5,198	7,297	8,478	10.50%	14.06%	16.14%
Total	49,495	51,895	52,350	100.00%	100.00%	100.00%

As of the 2020 census[²⁶] there were 52,530 people, 18,110 households, and 14,048 families residing in the village. The population density was 2,472.58 inhabitants per square mile (954.67/km²). There were 19,160 housing units at an average density of 901.86 per square mile (348.21/km²). The racial makeup of the village was 52.08% White, 26.26% Asian, 4.87% African American, 0.60% Native American, 0.02% Pacific Islander, 7.51% from other races, and 8.68% from two or more races. Hispanic or Latino of any race were 16.14% of the population.

There were 18,110 households, out of which 36.3% had children under the age of 18 living with them, 61.71% were married couples living together, 11.97% had a female householder with no husband present, and 22.43% were non-families. 18.07% of all households were made up of individuals, and 5.43% had someone living alone who was 65 years of age or older. The average household size was 3.16 and the average family size was 2.77.

The village's age distribution consisted of 23.1% under the age of 18, 7.3% from 18 to 24, 27.7% from 25 to 44, 28.3% from 45 to 64, and 13.5% who were 65 years of age or older. The median age was 38.2 years. For every 100 females, there were 97.6 males. For every 100 females age 18 and over, there were 96.4 males.

The median income for a household in the village was \$92,423, and the median income for a family was \$103,641. Males had a median income of \$56,210 versus \$42,288 for females. The per capita income for the village was \$40,016. About 3.3% of families and 4.3% of the population were below the poverty line, including 4.9% of those under age 18 and 3.5% of those age 65 or over.

Economy

[edit]

Employers

[edit]

Many Japanese companies have their U.S. headquarters in Hoffman Estates and Schaumburg[²⁷] but the largest employers in Hoffman Estates as of 2023[²⁸] are:

No.	Employer	No. of employees
1	St. Alexius Medical Center	2,500
	Siemens Medical Systems	400
3	Claire's[²⁹]	400
4	Village of Hoffman Estates	370
5	FANUC America[30]	350

6	Vistex	350
7	Leopardo Companies, Inc.	300
8	Wells Fargo	300
9	The Salvation Army	270
10	Tate & Lyle	220

Education

[edit]

The village is served by several public school districts. The majority of residents who live in Schaumburg Township attend:

Township High School District 211 (9–12)[³¹]
 Community Consolidated School District 54 (K–8)[³²]

North Hoffman Estates (north of I-90) residents are served by:

Township High School District 211

o Community Consolidated School District 15 (K-8)[33] (East of Huntington Blvd)

o Barrington School District 220 (K-12) (Unit District) (West of Huntington Blvd).[34]

Residents west of Barrington Road primarily attend Unit School District, Elgin Area U46.

High schools

[edit]

Schools located in the Hoffman Estates village limits:

- Hoffman Estates High School
- James B. Conant High School

Other high schools in the same township high school district:

- Schaumburg High School
- William Fremd High School
- Palatine High School

Community college

[edit]

Most of the village is served by Harper College Community College District 512.

Miscellaneous education

[edit]

The Xilin Northwest Chinese School (simplified Chinese: å, $(2 \times 2 \times 2)$ & $(2 \times 2 \times 2)$ & (

Library

[edit]

- o Chicago portal
- o flag Illinoisoportaknown
- o Barrington Area Library
- Schaumburg Township District Library
- Gail Borden Public Library District
- Palatine Township Library

Sister city

[edit]

Hoffman Estates has one sister city:[38]

o Angoulême, Charente, Nouvelle-Aquitaine, France

Transportation

[edit]

Pace provides bus service on multiple routes connecting Hoffman Estates to Elgin, Rosemont, and other destinations.[39]

Notable people

[edit]

- Tammy Duckworth, U.S. Senator from Illinois (2016–present)[40]
- Rob Valentino (b. 1985), former soccer player who is an assistant coach for Atlanta United[⁴¹]
- o William Beckett, lead singer of the band The Academy Is...

Notes

[edit]

- 1. * "2020 U.S. Gazetteer Files". United States Census Bureau. Retrieved March 15, 2022.
- 2. ^ **a b** U.S. Geological Survey Geographic Names Information System: Hoffman Estates, Illinois
- 3. ^ "Hoffman Estates village, Illinois". United States Census Bureau. Retrieved April 15, 2022.
- 4. * "The Sunderlage Smokehouse: Hoffman Eestates' National Register Landmark".

 History of Schaumburg Township: A Blog of the Schaumburg Township District Library.

 February 21, 2010. Retrieved March 3, 2017.
- 5. ^ **a b** Collins, Catherine (August 24, 1986). "Hoffman Estates Plans a Revamp of Future Image". Chicago Tribune.
- 6. ^ "Hoffman Estates, IL". The Encyclopedia of Chicago. Retrieved March 8, 2020.
- 7. ^ "HR0614 96th General Assembly". State of Illinois.
- 8. ^ Davis, Robert (October 27, 1973). "U.S. indicts builder, seven ex-officials in suburb bribe". Chicago Tribune.
- 9. ^ "History of Hoffman Estates". Village of Hoffman Estates. Retrieved March 8, 2020.
- 10. ^ "Name history of Hoffman Estates". Falcon Living. Retrieved November 26, 2017.
- 11. ^ **a b** Sulski, Jim (May 11, 2000). "Versatile Network Brings Workers to Prairie Stone Business Park". Chicago Tribune.
- 12. A Bernstein, David (May 16, 2020). "The Sears Headquarters Deal Cost Taxpayers \$500 Million. 30 Years Later, There's Little to Show for It". ProPublica.
- 13. * Russis, Martha (December 28, 1994). "PRAIRIE STONE GETS ELECTRONIC FIRM FOR TENANT". Chicago Tribune.

- 14. ^ Kerch, Steve (October 30, 1994). "GETTING THE NOD". Chicago Tribune.
- 15. ^ "Village of Hoffman Estates: History of Hoffman Estates". Hoffmanestates.com. Archived from the original on May 11, 2012. Retrieved April 30, 2012.
- 16. ^ Manson, Ken (December 23, 2009). "Suburb takes over Sears Centre". Chicago Tribune.
- 17. * Zumbach, Lauren (June 23, 2020). "Sears name disappearing from another Chicagoarea building. Hoffman Estates arena gets a new name this fall". Chicago Tribune. Retrieved June 24, 2020.
- 18. * Skiba, Katherine (October 21, 2016). "Military Soon to Start Moving Obama's Papers to Hoffman Estates". Chicago Tribune. Washington DC. Retrieved March 3, 2017.
- 19. ^ "Coronavirus Confirmed In Chicago; Woman In Her 60s Being Treated For Symptoms". CBS Chicago. Chicago. January 24, 2020. Retrieved February 13, 2020.
- 20. ^ Hauck, Grace (January 30, 2020). "Chicago man is first US case of person-to-person coronavirus spread". USA Today. Chicago. Retrieved February 13, 2020.
- 21. ^ "Gazetteer Files". Census.gov. Retrieved June 29, 2022.
- 22. ^ "Decennial Census of Population and Housing by Decades". US Census Bureau.
- 23. ^ **a b** "P2 Hispanic or Latino, and Not Hispanic or Latino by Race 2010: DEC Redistricting Data (PL 94-171) Hoffman Estates village, Illinois". United States Census Bureau.
- 24. ^ **a b** "P2 Hispanic or Latino, and Not Hispanic or Latino by Race 2020: DEC Redistricting Data (PL 94-171) –Hoffman Estates village, Illinois". United States Census Bureau.
- 25. ^ "P004: Hispanic or Latino, and Not Hispanic or Latino by Race 2000: DEC Summary File 1 Hoffman Estates village, Illinois". United States Census Bureau.
- 26. ^ "Explore Census Data". data.census.gov. Retrieved June 28, 2022.
- 27. * Selvam, Ashok. "Asian population booming in suburbs". *Daily Herald* (Arlington Heights, Illinois). March 6, 2011. Retrieved on June 19, 2013.
- 28. ^ "Village of Hoffman Estates Comprehensive Annual Financial Report". June 25, 2024.
- 29. A "FAQ Archived July 13, 2014, at the Wayback Machine." Claire's. Retrieved on December 25, 2011. "Claire's Stores, Inc. has its investor relations and customer service located in Pembroke Pines, Florida. The buying, marketing and distribution offices are located in Hoffman Estates, a suburb of Chicago. Please visit Contact Us if you would like to send correspondence to our corporate headquarters."
- 30. * "Village of Hoffman Estates Top Employers". Hoffmanestates.org. March 21, 2012. Archived from the original on April 22, 2012. Retrieved April 30, 2012.
- 31. ^ "d211.org". d211.org. Archived from the original on May 4, 2012. Retrieved April 30, 2012.
- 32. ^ "sd54.k12.il.us". sd54.k12.il.us. April 19, 2012. Archived from the original on February 1, 1998. Retrieved April 30, 2012.
- 33. ^ "ccsd15.net". ccsd15.net. Retrieved April 30, 2012.
- 34. * "cusd220.lake.k12.il.us". cusd220.lake.k12.il.us. Archived from the original on July 3, 2006. Retrieved April 30, 2012.

- 35. ^ "School Location." Northwest Xilin Chinese School. Retrieved on February 24, 2014. "School Address 700 East Cougar Trail, Hoffman Estates, IL 60194 Located at Conant High School campus."
- 36. ^ "About Us." Northwest Xilin Chinese School. Retrieved on February 24, 2014.
- 37. A Ray, Tiffany. "Schools connect students to China." Chicago Tribune. March 2, 2003. Retrieved on February 24, 2014.
- 38. A "Archived copy". Archived from the original on April 5, 2017. Retrieved April 4, 2017. cite web: CS1 maint: archived copy as title (link)
- 022.

Е

[6

40. ^ "Endorsement: Du	o" (PDF). Retrieved January uckworth for U.S. Senate". Do ography". ESPN. Retrieved I	aily Herald. October 8, 20
External links		
edit]		
 Village of Hoffman E 	Estates official website	
∨te		
Places adjacent	to Hoffman Estates, Illinois	
Barrington Hills	South Barrington Integer not found or type un	
East Dundee / Elgin	Hoffman Estates, Illinois	Dage not foun Palatine
	Intage not found or type un	known
Elgin	Streamwood	Schaumburg
∨te		
Hoffman Estates	e Illinois	

Hoffman Estates, Illinois

Education

- Community Consolidated School District 54
- Community Consolidated School District 15
- Barrington School District 220

Schools

- Township High School District 211
 - Hoffman Estates High School
 - o James B. Conant High School
- Elgin Area School District U46
- Harper College (in Palatine)

Other education

- Schaumburg Township District Library
- Barrington Area Library

Other

Landmarks

- Now Arena
- Sunderlage Farm Smokehouse

This list is incomplete.

- 0 V
- \circ t
- ∘ **e**

Municipalities and communities of Cook County, Illinois, United States

County seat: Chicago

- o Berwyn
- Blue Island
- o Burbank
- Calumet City
- o Chicago‡
- Chicago Heights
- Country Club Hills
- o Countryside
- Des Plaines
- o Elgin‡
- o Elmhurst‡

Cities

- Evanston
- Harvey
- Hickory Hills
- o Hometown
- Markham
- o Northlake
- Oak Forest
- Palos Heights
- Palos Hills
- o Park Ridge
- Prospect Heights
- Rolling Meadows

Towns

Cicero



nage not found or type unknown

Map of Illinois

highlighting

Cook County

- Alsip
- Arlington Heights‡
- Barrington‡
- Barrington Hills‡
- Bartlett‡
- Bedford Park
- o Bellwood
- Bensenville‡
- o Berkeley
- Bridgeview
- Broadview
- o Brookfield
- Buffalo Grove‡
- o Burnham
- o Burr Ridge‡
- Calumet Park
- Chicago Ridge
- Crestwood
- Deer Park‡
- Deerfield‡
- Dixmoor
- Dolton
- East Dundee‡
- East Hazel Crest
- Elk Grove Village‡
- Elmwood Park
- Evergreen Park
- Flossmoor
- Ford Heights
- Forest Park
- Forest View
- Frankfort‡
- Franklin Park
- Glencoe
- Glenview
- Glenwood
- Golf
- Hanover Park‡
- Harwood Heights
- Hazel Crest
- o Hillside
- o Hinsdale‡
- Hodgkins
- Hoffman Estates

Indian Hand David

- Homer Glen‡
- Homewood

- Barrington
- Berwyn
- Bloom
- Bremen
- Calumet
- Cicero
- Elk Grove
- Hanover
- Lemont
- Leyden
- Lyons
- Maine
- New Trier
- Niles
- Northfield
- Norwood Park

Townships

Unincorporated

communities

- o Oak Park
- o Orland
- Palatine
- Palos
- o Proviso
- o Rich
- River Forest
- o Riverside
- Schaumburg
- Stickney
- Thornton
- o Wheeling
- Worth

Former: Evanston • Hyde Park • Jefferson • Lake • Lake View • North Chicago • Rogers Park • South Chicago • West Chicago

Central Stickney

- Hines
- o Indian Hill
- La Grange Highlands
- Nottingham Park
- Sag Bridge
- Sutton

Other o Orchard Place

Communities • Techny

Footnotes ‡This populated place also has portions in an

adjacent county or counties

- Illinois portal
- United States portal

0 V

 \circ t

о **е**

Chicago metropolitan area

Major city • Chicago

Chicago landsat image

Image not found or type unknown

- Aurora
- Berwyn
- Calumet City
- o Crown Point
- o Crystal Lake
- DeKalb
- Des Plaines
- o Elgin
- Elmhurst
- Evanston
- Gary

Cities

(over 30,000 in 2020)

- Hammond
- Highland Park
- Joliet
- Kenosha
- Naperville
- North Chicago
- o Park Ridge
- Portage
- St. Charles
- Valparaiso
- Waukegan
- Wheaton

- Addison
- o Arlington Heights
- o Bartlett
- o Bolingbrook
- o Buffalo Grove
- Carol Stream
- o Carpentersville
- Cicero
- Downers Grove
- o Elk Grove Village
- o Glendale Heights
- o Glenview
- o Grayslake
- Gurnee
- Hanover Park
- Hoffman Estates
- Lombard
- o Merrillville
- Mount Prospect
- Mundelein
- Niles
- Northbrook
- Oak Lawn
- Oak Park
- Orland Park
- Oswego
- Palatine
- Plainfield
- o Romeoville
- Schaumburg
- o Skokie
- Streamwood
- o Tinley Park
- Wheeling
- Wonder Lake
- Woodridge

Towns and villages (over 30,000 in 2020)

- Cook
- DeKalb
- o DuPage
- Grundy
- Jasper
- Kane
- Kankakee

Counties

- Kendall
- Kenosha
- o Lake, IL
- o Lake, IN
- McHenry
- Newton
- Porter
- o Will

Regions

- Great Lakes
- Northern Illinois
- Northern Indiana
- Chicago Southland
- Eastern Ridges and Lowlands
- Fox Valley (Illinois)

Sub-regions

- o Golden Corridor
- o Illinois Technology and Research Corridor
- North Shore (Chicago)
- Northwest Indiana

Illinois, United States

- \circ V
- \circ t
- о **е**

State of Illinois

Springfield (capital)

- Index
- Abortion
- African Americans
- Buildings and structures
- o Census areas
- o Climate change
- o Crime
- Communications
- Culture
- Delegations
- o Earthquakes
- o Economy
- Education
- Energy
- o Environment
- Geography
- Government
- Health
- History

Topics

- Homelessness
- Languages
- o Law
- Military
- Music
- o People
- Politics
- Portal
- Protected areas
- Science and technology
- Sister cities
- Society
- Sports
- o Symbols
- o Tourism
- Transportation
- Windmills

- American Bottom
- o Bloomington-Normal metropolitan area
- Central Illinois
- o Champaign-Urbana metropolitan area
- o Chicago metropolitan area
- Collar counties
- o Corn Belt
- o Driftless Area
- o Forgottonia
- Fox Valley
- o Illinois-Indiana-Kentucky tri-state area

Regions

- Metro East
- Metro Lakeland
- Mississippi Alluvial Plain
- North Shore
- Northern Illinois
- Northwestern Illinois
- o Peoria metropolitan area
- Quad Cities
- o River Bend
- o Rockford metropolitan area
- o Southern Illinois
- Wabash Valley

- Alton/Granite City/Edwardsville
- Arlington Heights/Palatine
- Aurora/Naperville/Oswego/Plainfield
- Bartlett/Hanover Park/Streamwood
- Belleville/East St. Louis/Collinsville/O'Fallon
- o Berwyn/Cicero
- Bloomington/Normal
- Bolingbrook/Romeoville
- Buffalo Grove/Wheeling
- Calumet City
- Canton
- Carbondale
- o Carol Stream/Glendale Heights
- Centralia
- Champaign/Urbana
- Charleston/Mattoon
- Chicago
- Chicago Heights
- Crystal Lake/Algonquin
- Danville
- Decatur
- o DeKalb/Sycamore
- Des Plaines/Mount Prospect/Park Ridge
- Dixon
- Downers Grove/Woodridge
- o Effingham
- o Elgin/Carpentersville
- Elmhurst/Lombard/Addison
- Evanston/Skokie
- Freeport

Municipalities

- o Galesburg
- Glenview/Northbrook
- Harrisburg
- Jacksonville
- Joliet
- Kankakee/Bradley/Bourbonnais
- Lincoln
- Macomb
- Marion/Herrin
- Moline/East Moline/Rock Island
- Mount Vernon
- Mundelein
- Oak Lawn
- Oak Park
- Orland Park/Tinley Park
- Ottawa/Streator/LaSalle/Peru
- D ' /D | ' /E / D ' /A / /A / | /A / | /A

- Adams
- Alexander
- o Bond
- Boone
- Brown
- Bureau
- Calhoun
- Carroll
- Cass
- Champaign
- Christian
- Clark
- o Clay
- o Clinton
- o Coles
- Cook
- o Crawford
- Cumberland
- o DeKalb
- DeWitt
- Douglas
- o DuPage
- o Edgar
- Edwards
- o Effingham
- Fayette
- o Ford
- o Franklin
- Fulton
- o Gallatin
- o Greene
- Grundy
- Hamilton
- Hancock
- Hardin
- Henderson
- Henry
- Iroquois
- Jackson
- Jasper
- Jefferson
- Jersey
- Jo Daviess
- Johnson
- Kane
- Kankakee
- 17 1

flag Hilinois portation

Authority control databases mane not found or type unknown Edit this at Wikidata

International • VIAF

WorldCat

Germany

National • United States

Israel

Geographic • MusicBrainz area

About Cook County

Photo

Image not found or type unknown

Things To Do in Cook County

Photo

	Sand Ridge Nature Center
	4.8 (96)
	Photo
	Image not found or type unknown
	River Trail Nature Center
	4.6 (235)
	Photo
	Palmisano (Henry) Park
	4.7 (1262)
	T. (1202)
Driving Directions in	Cook County

Driving Directions From Palmisano (Henry) Park to

Driving Directions From Lake Katherine Nature Center and Botanic Gardens to

Driving Directions From Navy Pier to

https://www.google.com/maps/dir/Navy+Pier/United+Structural+Systems+of+Illinois%2C+Ir 87.6050944,14z/data=!3m1!4b1!4m14!4m13!1m5!1m1!1sunknown!2m2!1d-87.6050944!2d41.8918633!1m5!1m1!1sChIJ-wSxDtinD4gRiv4kY3RRh9U!2m2!1d-88.1396465!2d42.0637725!3e0

https://www.google.com/maps/dir/Lake+Katherine+Nature+Center+and+Botanic+Gardens/U87.8010774,14z/data=!3m1!4b1!4m14!4m13!1m5!1m1!1sunknown!2m2!1d-87.8010774!2d41.6776048!1m5!1m1!1sChlJ-wSxDtinD4gRiv4kY3RRh9U!2m2!1d-88.1396465!2d42.0637725!3e2

https://www.google.com/maps/dir/Palmisano+%28Henry%29+Park/United+Structural+Syste 87.6490151,14z/data=!3m1!4b1!4m14!4m13!1m5!1m1!1sunknown!2m2!1d-87.6490151!2d41.8429903!1m5!1m1!1sChlJ-wSxDtinD4gRiv4kY3RRh9U!2m2!1d-88.1396465!2d42.0637725!3e1

Reviews for

Image not found or type unknown

Jeffery James

(5)

Very happy with my experience. They were prompt and followed through, and very helpful in fixing the crack in my foundation.

mage not found or type unknown

Sarah McNeily

(5)

USS was excellent. They are honest, straightforward, trustworthy, and conscientious. They thoughtfully removed the flowers and flower bulbs to dig where they needed in the yard, replanted said flowers and spread the extra dirt to fill in an area of the yard. We've had other services from different companies and our yard was really a mess after. They

kept the job site meticulously clean. The crew was on time and friendly. I'd recommend them any day! Thanks to Jessie and crew.

mage not found or type unknown

Jim de Leon



It was a pleasure to work with Rick and his crew. From the beginning, Rick listened to my concerns and what I wished to accomplish. Out of the 6 contractors that quoted the project, Rick seemed the MOST willing to accommodate my wishes. His pricing was definitely more than fair as well. I had 10 push piers installed to stabilize and lift an addition of my house. The project commenced at the date that Rick had disclosed initially and it was completed within the same time period expected (based on Rick's original assessment). The crew was well informed, courteous, and hard working. They were not loud (even while equipment was being utilized) and were well spoken. My neighbors were very impressed on how polite they were when they entered / exited my property (saying hello or good morning each day when they crossed paths). You can tell they care about the customer concerns. They ensured that the property would be put back as clean as possible by placing MANY sheets of plywood down prior to excavating. They compacted the dirt back in the holes extremely well to avoid large stock piles of soils. All the while, the main office was calling me to discuss updates and expectations of completion. They provided waivers of lien, certificates of insurance, properly acquired permits, and JULIE locates. From a construction background, I can tell you that I did not see any flaws in the way they operated and this an extremely professional company. The pictures attached show the push piers added to the foundation (pictures 1, 2 & 3), the amount of excavation (picture 4), and the restoration after dirt was placed back in the pits and compacted (pictures 5, 6 & 7). Please notice that they also sealed two large cracks and steel plated these cracks from expanding further (which you can see under my sliding glass door). I, as well as my wife, are extremely happy that we chose United Structural Systems for our contractor. I would happily tell any of my friends and family to use this contractor should the opportunity arise!



Chris Abplanalp



USS did an amazing job on my underpinning on my house, they were also very courteous to the proximity of my property line next to my neighbor. They kept things in order with all the dirt/mud they had to excavate. They were done exactly in the timeframe they indicated, and the contract was very details oriented with drawings of what would be done. Only thing that would have been nice, is they left my concrete a little muddy with boot prints but again, all-in-all a great job



Dave Kari

(5)

What a fantastic experience! Owner Rick Thomas is a trustworthy professional. Nick and the crew are hard working, knowledgeable and experienced. I interviewed every company in the area, big and small. A homeowner never wants to hear that they have foundation issues. Out of every company, I trusted USS the most, and it paid off in the end. Highly recommend.

Implementing Carbon Fiber Strips for Added SupportView GBP

Check our other pages:

- Coordinating Structural Engineer Reviews for Compliance
- o Complying with Floodplain Requirements in Vulnerable Regions
- Exploring the Function of Steel I Beams in Reinforcement
- Integrating Modern Engineering Software for Precise Calculations

Frequently Asked Questions

How much does carbon fiber reinforcement cost compared to other foundation repair methods?

The cost of carbon fiber reinforcement varies depending on the extent of the damage and the size of the area being repaired. While it might have a higher upfront cost than some simpler methods like crack filling, its often more cost-effective in the long run because it provides a stronger, more permanent fix, preventing further damage and costly repairs down the road.

United Structural Systems of Illinois, Inc.

Phone: +18473822882

City: Hoffman Estates

State : IL

Zip: 60169

Address: 2124 Stonington Ave

Google Business Profile

Company Website: https://www.unitedstructuralsystems.com/

USEFUL LINKS

Residential Foundation Repair Services

home foundation repair service

Foundation Repair Service

Sitemap

Privacy Policy

About Us

